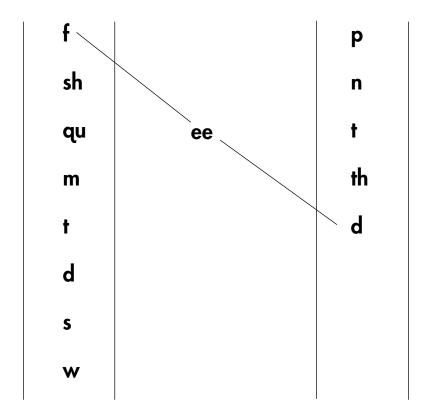
Worksheet 1: Phonics

Name: Date:

I. Pick a sound from each column to write /ee/ words. You can use the sounds more than once. One has been done for you as an example.

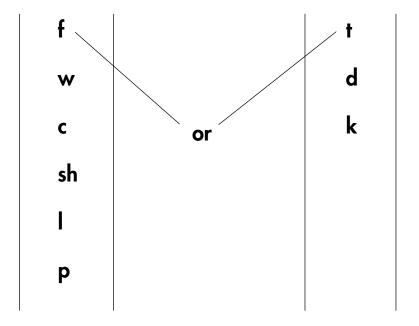


feed		

Worksheet 1: Phonics - continued

Name:	Date:	

2. Pick a sound from each column to write /or/ words. You can use the sounds more than once. One has been done for you as an example.



fort

3. Write two sentences that rhyme, using these words: weed, seed

4. Write two sentences that rhyme, using these words: fort, short

Worksheet 2: Comprehension

Na	me:					_ Date:_		
l.	I. Complete the sentences below using words from this word bank.							
		deep	boots	short	worn	teeth	heels	
Geto	a have _		_ to keep	feet out o	f the mud			
Rub	ber boo	ts can go	in	river	S.			
Som	ne boots	are long	and some	e boots ar	e	·		
A q	ueen in	the 1800	s used to v	wear				
Rich	men in	the 1700	s used to	wear	·			
Up ı	until the	1800s, s	ocks were		_ only by	the rich.		
Here	e are so						l why? is, sneakers,	

Worksheet 3: Maths

Name:	Date:

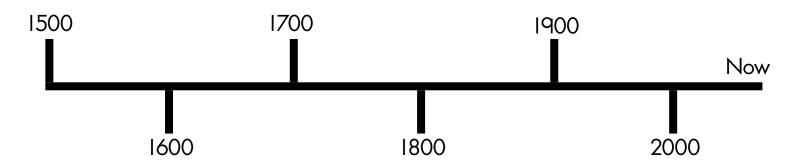
I. This book tells us about footwear over time. Cut and paste (or write) the events below onto the correct place on the timeline:

Men went to the moon for the first time in 1969.

A queen in the 1800s had boots.

Rich men in the 1700s had heels.

Men in the 1600s were long boots.



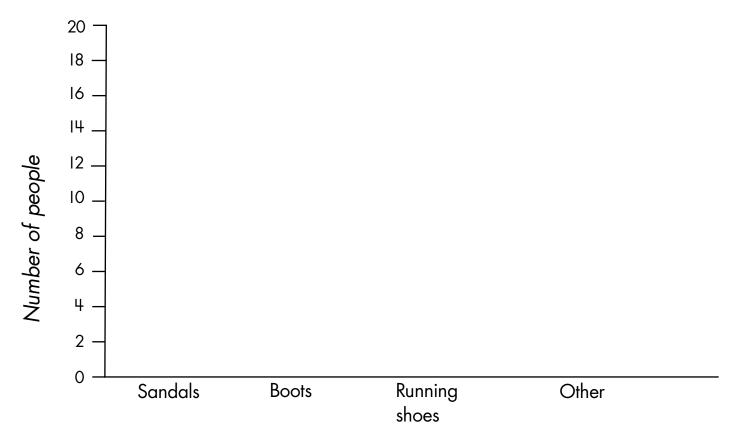
Worksheet 3: Maths - continued

Name:	Date:

2. Ask students in your classroom what kind of footwear they wear to school. Complete the tally chart. This will show you which is the most popular footwear.

sandals	boots	running shoes	other

3. Create a bar graph to display your data.



Type of footwear

Worksheet 3: Maths - continued

Name	e: Date:
	Vrite a sentence to tell what your research found out about the footwear n your classroom.

Worksheet 4: Design and technology

Name:	Date:
I. Imagine you have workers:	e been asked to design footwear for one of these
An explorer A zookeeper A pop singer A sports coach A movie star	
Choose a worker. Dray	w a picture of the footwear, below, and label the features ne worker.